

CORENET 2.0

CORENET 2.0 Form Viewer Installation Guide

Document Label: novaCITYNETS/CORENET 2.0

Version v1.0

Prepared by: Sam Ong

This Document is intended for the use of the individual or organisation named in the Distribution List. If you are not the intended recipient or the agent or employee responsible for delivering it to the intended recipient, you are hereby notified that any use, dissemination, distribution or copying of this communication is strictly prohibited. If you have received this in error, please notify us immediately and return the original message to us at the address shown below.



novaCITYNETS Pte Ltd 60 MacPherson Road Block 1 Siemens Centre #05-08 Singapore 348615



Distribution List

Document Copy Number	Location
1	Building & Construction Authority
2	novaCITYNETS Pte Ltd



Summary of Documentation Changes

S/N	Version No	Updated By	Date	Summary of Changes
1	Release v1.0	Sam Ong	28 Mar 2022	Initial release



Table of Contents

DIST	TRIBUTION LIST	
SUM	IMARY OF DOCUMENTATION CHANGES	
TABI	LE OF CONTENTS	4
GLO	SSARY	5
	INTRODUCTION	
1.1.	PURPOSE	
1.2.		
1.3.		
2.	SYSTEM REQUIREMENT	
3.	INSTALLATION	



Glossary

Term	Definition
BCA	Building & Construction Authority
CORENET 1.0 / CORENET1	The current CORENET e-Submission System
CORENET 2.0 / CORENET2	The new CORENET e-Submission System
NOVA	novaCITYNETS Pte Ltd



1. Introduction

The form viewer is a software to view and edit the agency forms used by CORENET 2.0 system. The form viewer supports the following two form formats:

- XFD Format The format used by existing CORENET1 system
- XFDX Format The format used by CORENET2 system.

1.1. Purpose

The document describes how to install the form viewer software.

1.2. Audience

• QP / Industry Professionals

1.3. References

2. System Requirement

The recommended system requirement to install the Form Viewer is as below:

Operating System	Windows 10
CPU	Intel Core i5, i7 and i9
Memory	8 GB or above
Disk Space	500 MB or above

3. Installation

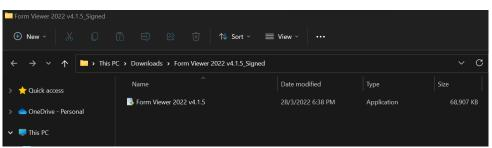
• Downloading of Form Viewer installer

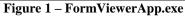
Type of Machine	Location to download installer
PC / Laptop	Go to <u>https://www.corenet2-ess-</u> uat.gov.sg/document/#/home/Cn2SoftwareDownloads

* Windows registry key will be added during installation. * Administrator rights is required for the installation.

- Extract the zip file
- Right click and select run as administrator, select "Yes" (Refer to the following screenshot)







	ou want to allow t ges to your device	
	Form Viewer Applie forms (XFD) and ne	cation. Supporting old ew forms of Corenet 2.0
Verifie File ori	d publisher: Building and (gin: Hard drive on this co	Construction Authority mputer
-	Yes	No

Figure 2.1 – Allow app to make changes. Select "Yes"

• Following the setup wizard to complete the installation.

FormViewerApp Setup			\times
Choose Install Location Choose the folder in which to install FormViewerApp. •			
Setup will install FormViewerApp in the following folder. To install in a Browse and select another folder. Click Install to start the installation.	different	folder, clia	k
Destination Folder	_		
C:\Program Files\FormViewerApp FormViewerApp 4.1.5	stall	owse	ncel

Figure 3 – Setp Wizard Screen (Installation)



• Installing Form Viewer

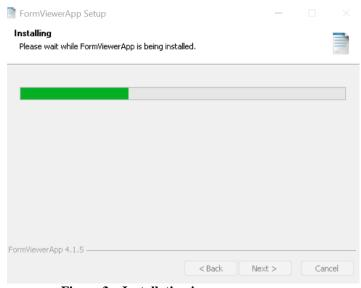


Figure 3 – Installation in progress

Installation Completed

FormViewerApp Setup	– – ×
	Completing FormViewerApp Setup
	FormViewerApp has been installed on your computer. Click Finish to close Setup.
	Run FormViewerApp
	< Back Finish Cancel

Figure 4 – Installation completed Screen



• Click "Finish" and form viewer will launch, image show as Figure 5




Figure 5 – Form Viewer Initial Screen

• Go to the program file folder and double clicking on "FormViewerApp" to launch the Form Viewer. image show as Figure 6

FormViewerApp				
🕀 New - 🔏 🔲	[î] 🗐 🖻 🗊 № Sort	~ 🔳 View ~ 📔 •••		
← → ~ ↑ 🖿 > Thi	s PC → Local Disk (C:) → Program Files → Form	WiewerApp		
> 🛨 Quick access	Name	Date modified	Туре	
	🛅 locales		File folder	
> OneDrive - Personal	resources		File folder	
🗸 🤜 This PC	🚞 swiftshader		File folder	
> 🦲 Desktop	chrome_100_percent.pak			122 KE
> 🧧 Documents	chrome_200_percent.pak			
🔉 🚽 Downloads	d3dcompiler_47.dll		Application extension	4,419 KE
> 👩 Music	S ffmpeg.dll		Application extension	2,758 KE
> 🔀 Pictures	FormViewerApp			
> 🗾 Videos	icudtl.dat	14/2/2022 4:29 PM		10,282 KB

Figure 6 – Program file folder

- Form viewer will launch, image show as Figure 5
- Click on "About" to view the version number

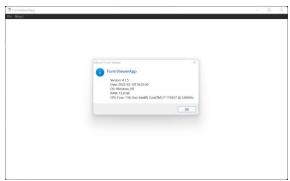


Figure 7 – Form Viewer software version detail